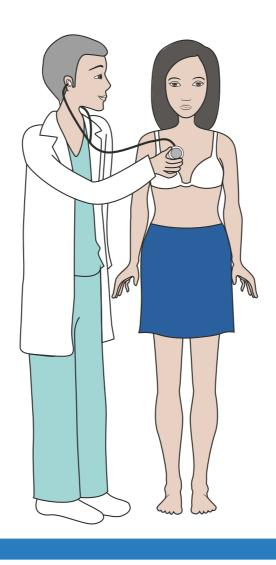
# The General Physician



## **Going to the Doctor**





# Why?

I need to go at least once a year for a checkup.

## I can go if:

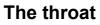
I have a fever.



I have a headache.



An area of my face hurts.






The ears



The eyes




The nose



A part of my body hurts.





Back



Arm



Leg



I have skin problems.

Itching



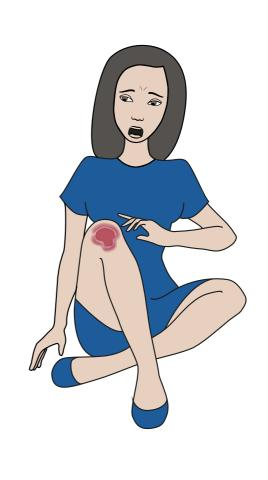
**Spots** 



**Red patches** 



Wound



I have another problem.

I have an injury.



I have a cough.



I can't hear well.



I have another problem.

I'm vomiting.



I'm constipated.




I have diarrhea.



I don't feel well.

I feel sad.








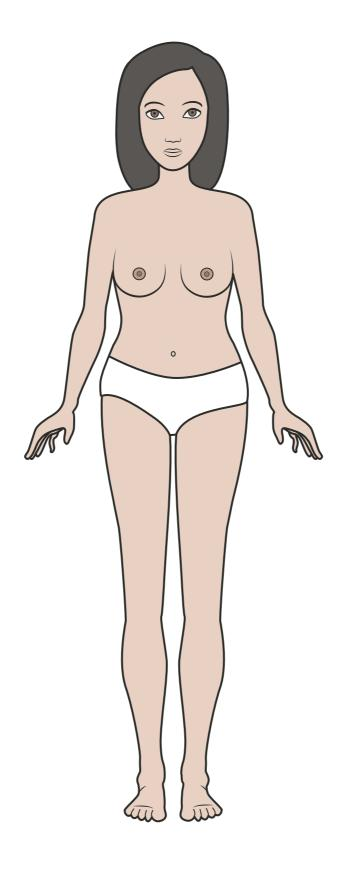
I don't have any appetite.

I'm very tired.

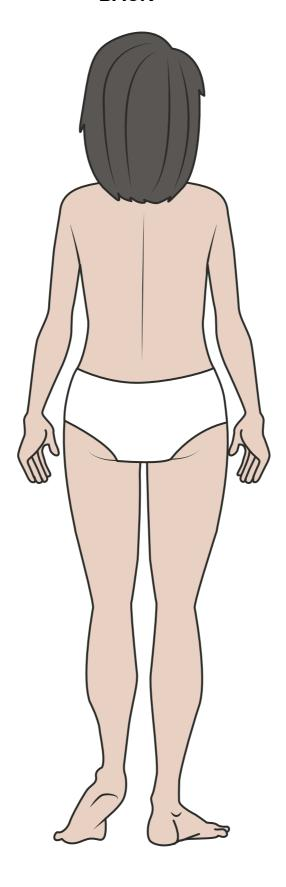




## **FRONT**



## BACK



#### I need to see a doctor for:

## a prescription



## medical approval



## a vaccination




# What happens when I'm there?

#### The doctor greets me.

I can go by myself

or with another person.





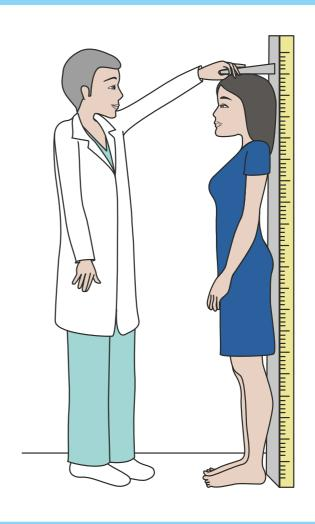
## The doctor asks me questions to find out why I came.

He writes things down in my medical file.



#### The doctor measures me.

- I stand against the wall.
- My heels touch the wall.
- I hold my head straight.
- The doctor touches my hair with the measuring device.

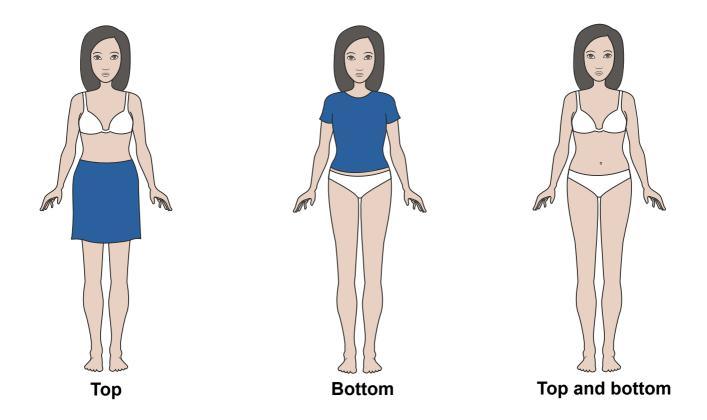


#### The doctor weighs me.

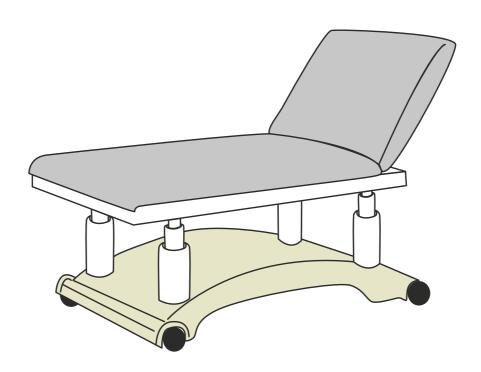
I step on the scale.



## The doctor can ask me to take off some pieces of clothes.



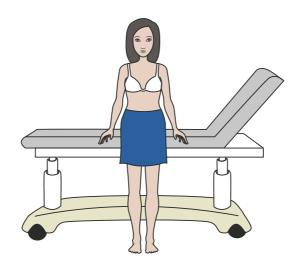
#### The doctor asks me to sit down on the examining table.



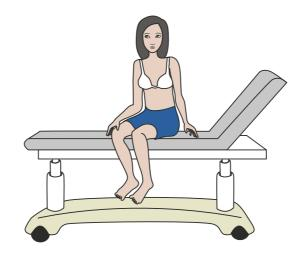
It's a table that looks like a tall bed.

## The doctor can examine me in different positions.

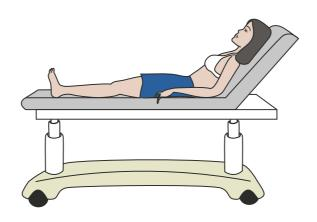
## Standing up



## Sitting down

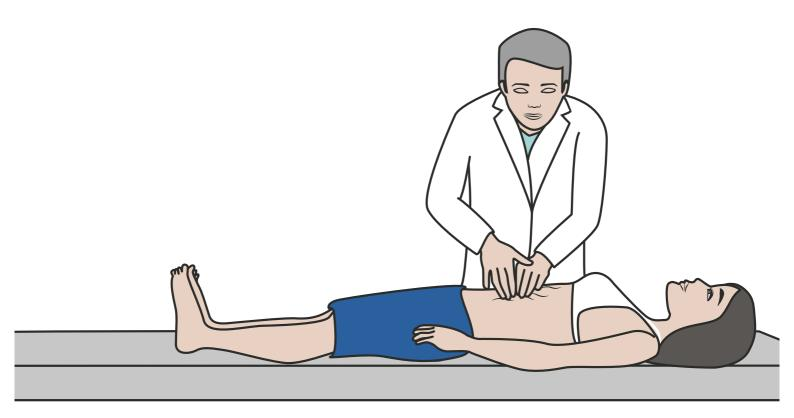


## Lying down



## The doctor can touch me when looking for pain or a growth.

- He puts his hands on a part of my body.
- He can press hard.
- He asks if it hurts.

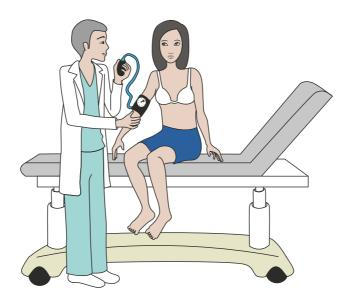


The doctor takes my blood pressure.

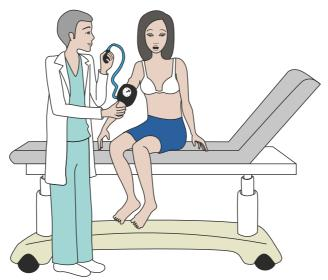
To take my blood pressure, the doctor uses a blood pressure monitor.



I extend my arm and the doctor presses on the pump to inflate the armband.



The armband tightens around my arm and it feels uncomfortable.



This lasts a few minutes, then the armband is deflated

## The doctor examines me to listen for sounds in my body.

To examine me the doctor uses a stethoscope.

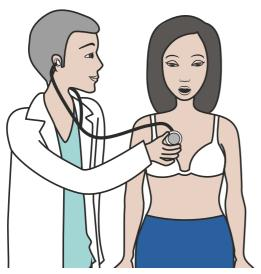


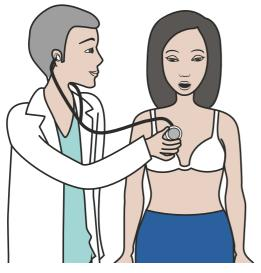
He then places the stethoscope on :

The doctor puts it in his ears.

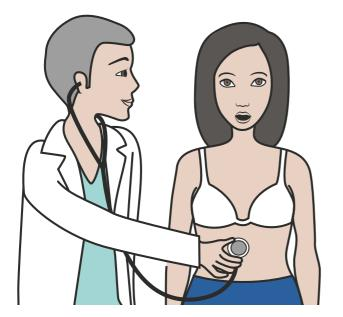


My chest

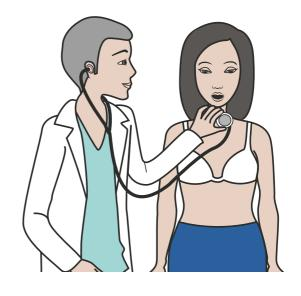




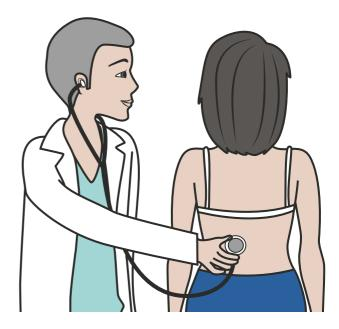
My stomach



My neck

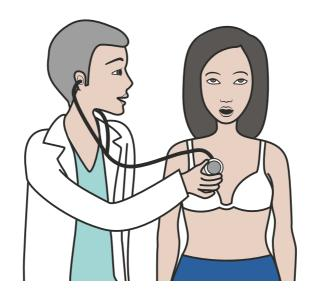


My back



The doctor can ask me to :

## breathe in deeply with my mouth open



cough

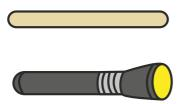


hold my breath



## The doctor looks at my throat.


He uses a tongue depressor and a light.

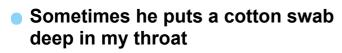


He asks me to open my mouth.





He presses down on my tongue with the tongue depressor.





He looks at the back on my mouth with his light.

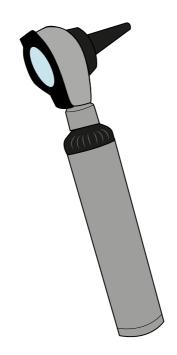





#### The doctor looks in my ears.

He uses a kind of a small funnel.

It is called an otoscope.

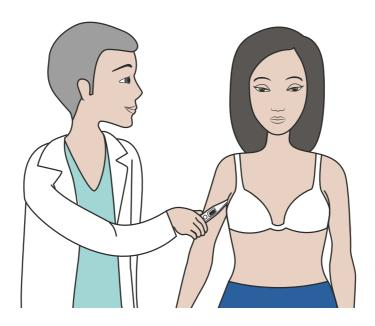


- He puts the otoscope in my ear.
- The doctor is very close to my cheek.
- To see better, he gently pulls on my ear.

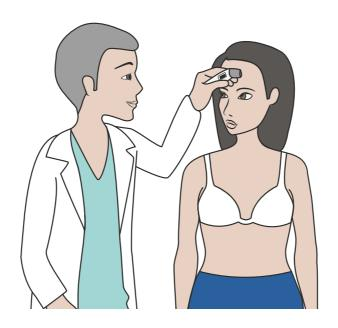


## The doctor takes my temperature:

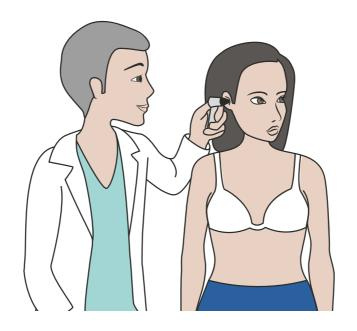
under the arm



or on my forehead

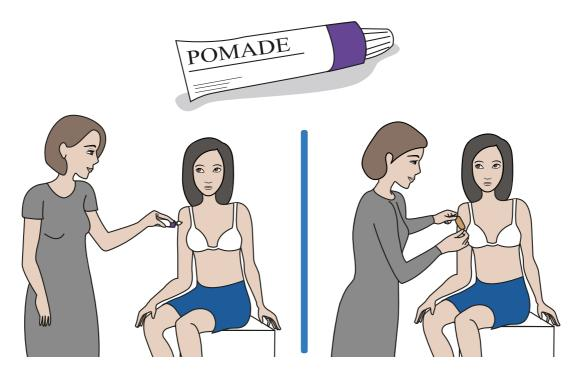


or in my ear



## So it doesn't hurt, I can numb my skin two hours before by putting on :

#### some anesthetic pomade

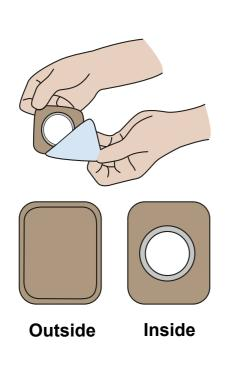


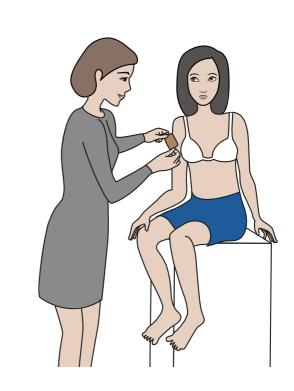
I put on the pomade.

I cover it with a bandage.

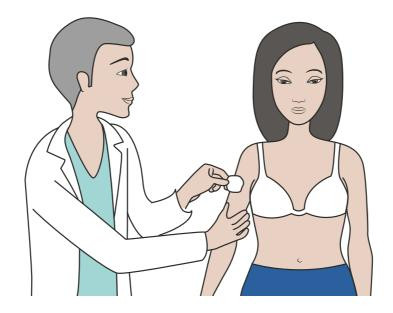
#### or an anesthetic patch.

It is like a large bandage.

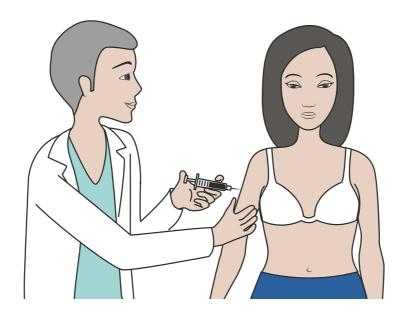




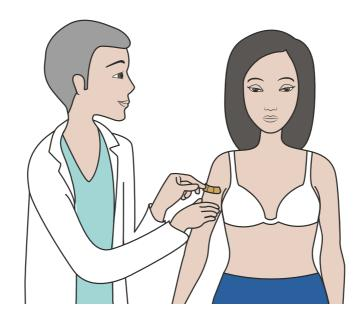
The doctor cleans my skin with a cotton swab.



He gives me the shot.



The doctor puts on a bandage.



## The exam is over

## I get dressed and the doctor explains everything to me.



#### The doctor can give me:

- A prescription for medication
- A letter to see a specialist
- A sick leave notive
- A request for medical exams

#### Everything I say to the doctor remains a secret between us.

I can say anything.



SantéBD Multilingual is a project supported by the Orange Foundation.





#### Where can I find SantéBD booklets?

On the internet:

Visit the website: <a href="http://www.santebd.org">http://www.santebd.org</a>



On my tablet or smartphone:

Download the SantéBD app from:







#### All SantéBD booklets are free.

SantéBD is a project by the NGO CoActis Santé. contact@coactis-sante.fr

SantéBD booklets are produced in partnership with different participants from the world of healthcare and working with disabilities. Illustrations by Frédérique Mercier.

All rights of reproduction, representation and modification reserved for any medium worldwide. Any use other than for educational and information purposes, and any commercial use is prohibited. ©CoActis Santé

#### The creation of this tool was made possible with the support of:















This document was proofread by people with learning disabilities and respects the European Easy-to-Read Guidelines. These guidelines make information available for everyone.

© Logo European Easy-to-Read: Inclusion Europe. For more information, visit the website www.easy-to-read.eu